

### Page 1 of 25

### This information was generated by the HP KEYMARK database on 25 Feb 2023

	DE DIETRICH Alezio S V200 R32 4.5 MR	Reg. No.	21HK0009/00
Certificate Holder			
	BDR Thermea FR (DE DIETRICH)		
	57 rue de la Gare		67580
	Mertzwiller		France
Certification Body	Kiwa Nederland B.V.		
Subtype title	DE DIETRICH Alezio S V200 R32 4.5 MR		
Heat Pump Type	Outdoor Air/Water		
Refrigerant	R32		
Mass of Refrigerant	1.2 kg		
Certification Date	12.11.2021		
Testing basis	European KEYMARK Scheme for Heat Pumps (v9)		



# Model: AWHPR 4 MR + MIV-S/E 4-8 V200 R32

Configure model		
Model name	AWHPR 4 MR + MIV-S/E 4-8 V200 R32	
Application	Heating + DHW + low temp	
Units	Indoor + Outdoor	
Climate Zone	n/a	
Reversibility	Yes	
Cooling mode application (optional)	+7°C/12°C and +18°C/+23°C	

General Data		
Power supply	1x230V 50Hz	

### Heating

EN 14511-2		
	Low temperature	Medium temperature
Heat output	4.60 kW	4.10 kW
El input	0.88 kW	1.55 kW
СОР	5.20	2.65

EN 14511-4	
Shutting off the heat transfer medium flow	passed
Complete power supply failure	passed
Defrost test	passed
Starting and operating test	passed

# Cooling





EN 14511-2		
	+7°C/+12°C	+18°C/+23°C
El input	1.33 kW	1.16 kW
Cooling capacity	4.50	6.00
EER	3.39	5.18

#### EN 14825





	+7°C/+12°C	+18°C/+23°C
Pdesignc	4.50 kW	6.00 kW
SEER	4.61	7.99
Pdc Tj = 35°C	4.50 kW	6.00 kW
EER Tj = 35°C	3.39	5.18
Pdc Tj = 30°C	3.32 kW	4.50 kW
EER Tj = 30°C	3.97	7.09
Cdc Tj = 30 °C	0.990	0.980
Pdc Tj = 25°C	2.30 kW	2.80 kW
EER Tj = 25°C	5.23	9.20
Cdc Tj = 25 °C	0.980	0.950
Pdc Tj = 20°C	1.85 kW	2.85 kW
EER Tj = 20°C	6.40	12.23
Cdc Tj = 20 °C	0.950	0.940
Poff	15 W	15 W
РТО	15 W	15 W
PSB	15 W	15 W
PCK	o w	o w
Annual energy consumption Qce	586 kWh	450 kWh

EN 12102-1		
	Low temperature	Medium temperature
Sound power level indoor	29 dB(A)	29 dB(A)
Sound power level outdoor	56 dB(A)	56 dB(A)

EN 14825		
	Low temperature	Medium temperature
$\eta_{s}$	176 %	134 %
Prated	5.00 kW	5.00 kW
SCOP	4.48	3.43
Tbiv	-10 °C	-7 °C
TOL	-10 °C	-10 °C
Pdh Tj = -7°C	4.40 kW	4.50 kW
COP Tj = $-7^{\circ}$ C	3.18	2.15
Cdh Tj = -7 °C	0.990	0.990
Pdh Tj = $+2$ °C	2.70 kW	2.70 kW
$COP Tj = +2^{\circ}C$	4.44	3.39
Cdh Tj = +2 °C	0.990	0.990
Pdh Tj = +7°C	1.75 kW	1.74 kW
COP Tj = +7°C	5.37	4.44
Cdh Tj = +7 °C	0.970	0.970

EHPA Secretariat | Rue dArlon 63-67 | Phone: +32 2 400 10 17 | Email: secretariat@heatpumpkeymark.com | www.heatpumpkeymark.com





Pdh Tj = 12°C	2.70 kW	2.10 kW
COP Tj = 12°C	8.78	7.29
Cdh Tj = +12 °C	0.960	0.960
Pdh Tj = Tbiv	5.00 kW	4.50 kW
COP Tj = Tbiv	3.00	2.15
Pdh Tj = TOL or Pdh Tj = Tdesignh if TOL < Tdesignh	5.00 kW	4.30 kW
COP Tj = TOL or COP Tj = Tdesignh if TOL < Tdesignh	3.00	1.83
Cdh Tj = TOL or Pdh Tj = Tdesignh if TOL < Tdesignh	0.990	0.990
WTOL	60 °C	60 °C
Poff	15 W	15 W
РТО	15 W	15 W
PSB	15 W	15 W
PCK	0 W	0 W
Supplementary Heater: Type of energy input	Electricity	Electricity
Supplementary Heater: PSUP	0.00 kW	0.70 kW
Annual energy consumption Qhe	2305 kWh	3009 kWh
· · · · · · · · · · · · · · · · · · ·		

## Domestic Hot Water (DHW)



EN 16147	
Declared load profile	L
Efficiency ηDHW	133 %
СОР	3.17
Heating up time	1:37 h:min
Standby power input	27.9 W
Reference hot water temperature	53.8 °C
Mixed water at 40°C	255 I



## Model: AWHPR 4 MR + MIV-S/H 4-8 V200 R32

Configure model		
Model name	AWHPR 4 MR + MIV-S/H 4-8 V200 R32	
Application	Heating + DHW + low temp	
Units	Indoor + Outdoor	
Climate Zone	n/a	
Reversibility	Yes	
Cooling mode application (optional) +7°C/12°C and +18°C/+23°C		

General Data	
Power supply n/a	

### Heating

EN 14511-2			
Low temperature Medium temperature			
Heat output	4.60 kW	4.10 kW	
El input	0.88 kW	1.55 kW	
СОР	5.20	2.65	

EN 14511-4	
Shutting off the heat transfer medium flow	passed
Complete power supply failure	passed
Defrost test	passed
Starting and operating test	passed

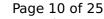
# Cooling





EN 14511-2		
	+7°C/+12°C	+18°C/+23°C
El input	1.33 kW	1.16 kW
Cooling capacity	4.50	6.00
EER	3.39	5.18

#### EN 14825





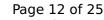
	+7°C/+12°C	+18°C/+23°C
Pdesignc	4.50 kW	6.00 kW
SEER	4.61	7.99
Pdc Tj = 35°C	4.50 kW	6.00 kW
EER Tj = 35°C	3.39	5.18
Pdc Tj = 30°C	3.32 kW	4.50 kW
EER Tj = 30°C	3.97	7.09
Cdc Tj = 30 °C	0.990	0.980
Pdc Tj = 25°C	2.30 kW	2.80 kW
EER Tj = 25°C	5.23	9.20
Cdc Tj = 25 °C	0.980	0.950
Pdc Tj = 20°C	1.85 kW	2.85 kW
EER Tj = 20°C	6.40	12.23
Cdc Tj = 20 °C	0.950	0.940
Poff	15 W	15 W
РТО	15 W	15 W
PSB	15 W	15 W
PCK	o w	o w
Annual energy consumption Qce	586 kWh	450 kWh



EN 12102-1		
	Low temperature	Medium temperature
Sound power level indoor	29 dB(A)	29 dB(A)
Sound power level outdoor	56 dB(A)	56 dB(A)

EN 14825		
	Low temperature	Medium temperature
$\eta_{s}$	176 %	134 %
Prated	5.00 kW	5.00 kW
SCOP	4.48	3.43
Tbiv	-10 °C	-7 °C
TOL	-10 °C	-10 °C
Pdh Tj = -7°C	4.40 kW	4.50 kW
COP Tj = -7°C	3.18	2.15
Cdh Tj = -7 °C	0.990	0.990
Pdh Tj = +2°C	2.70 kW	2.70 kW
COP Tj = +2°C	4.44	3.39
Cdh Tj = +2 °C	0.990	0.990
Pdh Tj = +7°C	1.75 kW	1.74 kW
COP Tj = +7°C	5.37	4.44
Cdh Tj = +7 °C	0.970	0.970

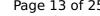
EHPA Secretariat | Rue dArlon 63-67 | Phone: +32 2 400 10 17 | Email: secretariat@heatpumpkeymark.com | www.heatpumpkeymark.com





Pdh Tj = 12°C	2.70 kW	2.10 kW
COP Tj = 12°C	8.78	7.29
Cdh Tj = +12 °C	0.960	0.960
Pdh Tj = Tbiv	5.00 kW	4.50 kW
COP Tj = Tbiv	3.00	2.15
Pdh Tj = TOL or Pdh Tj = Tdesignh if TOL < Tdesignh	5.00 kW	4.30 kW
COP Tj = TOL or COP Tj = Tdesignh if TOL < Tdesignh	3.00	1.83
Cdh Tj = TOL or Pdh Tj = Tdesignh if TOL < Tdesignh	0.990	0.990
WTOL	60 °C	60 °C
Poff	15 W	15 W
РТО	15 W	15 W
PSB	15 W	15 W
PCK	0 W	0 W
Supplementary Heater: Type of energy input	Electricity	Electricity
Supplementary Heater: PSUP	0.00 kW	0.70 kW
Annual energy consumption Qhe	2305 kWh	3009 kWh
· · · · · · · · · · · · · · · · · · ·		

## Domestic Hot Water (DHW)





 $$\operatorname{\textit{Page}}\ 13$$  of 25 This information was generated by the HP KEYMARK database on 25 Feb 2023

EN 16147	
Declared load profile	L
Efficiency ηDHW	133 %
СОР	3.17
Heating up time	1:37 h:min
Standby power input	27.9 W
Reference hot water temperature	53.8 °C
Mixed water at 40°C	255 I



# Model: AWHPR 4 MR + MIV-S/E 4-8 V200 R32

Configure model		
Model name AWHPR 4 MR + MIV-S/E 4-8 V200 R32		
Application Heating + DHW + low temp		
Units Indoor + Outdoor		
Climate Zone	n/a	
Reversibility Yes		
Cooling mode application (optional) +7°C/12°C and +18°C/+23°C		

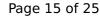
General Data	
Power supply n/a	

### Heating

EN 14511-2		
Low temperature Medium temperature		Medium temperature
Heat output	4.60 kW	4.10 kW
El input	0.88 kW	1.55 kW
СОР	5.20	2.65

EN 14511-4	
Shutting off the heat transfer medium flow	passed
Complete power supply failure	passed
Defrost test	passed
Starting and operating test	passed

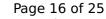
# Cooling





EN 14511-2			
+7°C/+12°C +18°C/+23°C			
El input	1.33 kW	1.16 kW	
Cooling capacity	4.50	6.00	
EER	3.39	5.18	

#### EN 14825





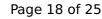
	+7°C/+12°C	+18°C/+23°C
Pdesignc	4.50 kW	6.00 kW
SEER	4.61	7.99
Pdc Tj = 35°C	4.50 kW	6.00 kW
EER Tj = 35°C	3.39	5.18
Pdc Tj = 30°C	3.32 kW	4.50 kW
EER Tj = 30°C	3.97	7.09
Cdc Tj = 30 °C	0.990	0.980
Pdc Tj = 25°C	2.30 kW	2.80 kW
EER Tj = 25°C	5.23	9.20
Cdc Tj = 25 °C	0.980	0.950
Pdc Tj = 20°C	1.85 kW	2.85 kW
EER Tj = 20°C	6.40	12.23
Cdc Tj = 20 °C	0.950	0.940
Poff	15 W	15 W
РТО	15 W	15 W
PSB	15 W	15 W
PCK	o w	o w
Annual energy consumption Qce	586 kWh	450 kWh



EN 12102-1		
	Low temperature	Medium temperature
Sound power level indoor	29 dB(A)	29 dB(A)
Sound power level outdoor	56 dB(A)	56 dB(A)

EN 14825		
	Low temperature	Medium temperature
$\eta_{s}$	176 %	134 %
Prated	5.00 kW	5.00 kW
SCOP	4.48	3.43
Tbiv	-10 °C	-7 °C
TOL	-10 °C	-10 °C
Pdh Tj = -7°C	4.40 kW	4.50 kW
COP Tj = -7°C	3.18	2.15
Cdh Tj = -7 °C	0.990	0.990
Pdh Tj = +2°C	2.70 kW	2.70 kW
COP Tj = +2°C	4.44	3.39
Cdh Tj = +2 °C	0.990	0.990
Pdh Tj = +7°C	1.75 kW	1.74 kW
COP Tj = +7°C	5.37	4.44
Cdh Tj = +7 °C	0.970	0.970

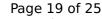
EHPA Secretariat | Rue dArlon 63-67 | Phone: +32 2 400 10 17 | Email: secretariat@heatpumpkeymark.com | www.heatpumpkeymark.com





Pdh Tj = 12°C	2.70 kW	2.10 kW
COP Tj = 12°C	8.78	7.29
Cdh Tj = +12 °C	0.960	0.960
Pdh Tj = Tbiv	5.00 kW	4.50 kW
COP Tj = Tbiv	3.00	2.15
Pdh Tj = TOL or Pdh Tj = Tdesignh if TOL < Tdesignh	5.00 kW	4.30 kW
COP Tj = TOL or COP Tj = Tdesignh if TOL < Tdesignh	3.00	1.83
Cdh Tj = TOL or Pdh Tj = Tdesignh if TOL < Tdesignh	0.990	0.990
WTOL	60 °C	60 °C
Poff	15 W	15 W
РТО	15 W	15 W
PSB	15 W	15 W
PCK	0 W	0 W
Supplementary Heater: Type of energy input	Electricity	Electricity
Supplementary Heater: PSUP	0.00 kW	0.70 kW
Annual energy consumption Qhe	2305 kWh	3009 kWh
· · · · · · · · · · · · · · · · · · ·		

## Domestic Hot Water (DHW)





EN 16147	
Declared load profile	М
Efficiency ηDHW	127 %
СОР	2.98
Heating up time	1:39 h:min
Standby power input	20.9 W
Reference hot water temperature	53.8 °C
Mixed water at 40°C	260 I



## Model: AWHPR 4 MR + MIV-S/H 4-8 V200 R32

Configure model		
Model name AWHPR 4 MR + MIV-S/H 4-8 V200 R32		
Application Heating + DHW + low temp		
Units Indoor + Outdoor		
Climate Zone n/a		
Reversibility Yes		
Cooling mode application (optional) +7°C/12°C and +18°C/+23°C		

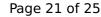
General Data	
Power supply	n/a

### Heating

EN 14511-2		
	Low temperature	Medium temperature
Heat output	4.60 kW	4.10 kW
El input	0.88 kW	1.55 kW
СОР	5.20	2.65

EN 14511-4	
Shutting off the heat transfer medium flow	passed
Complete power supply failure	passed
Defrost test	passed
Starting and operating test	passed

# Cooling





EN 14511-2			
+7°C/+12°C +18°C/+23°C			
El input	1.33 kW	1.16 kW	
Cooling capacity	4.50	6.00	
EER	3.39	5.18	

#### EN 14825





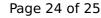
	+7°C/+12°C	+18°C/+23°C
Pdesignc	4.50 kW	6.00 kW
SEER	4.61	7.99
Pdc Tj = 35°C	4.50 kW	6.00 kW
EER Tj = 35°C	3.39	5.18
Pdc Tj = 30°C	3.32 kW	4.50 kW
EER Tj = 30°C	3.97	7.09
Cdc Tj = 30 °C	0.990	0.980
Pdc Tj = 25°C	2.30 kW	2.80 kW
EER Tj = 25°C	5.23	9.20
Cdc Tj = 25 °C	0.980	0.950
Pdc Tj = 20°C	1.85 kW	2.85 kW
EER Tj = 20°C	6.40	12.23
Cdc Tj = 20 °C	0.950	0.940
Poff	15 W	15 W
РТО	15 W	15 W
PSB	15 W	15 W
PCK	o w	o w
Annual energy consumption Qce	586 kWh	450 kWh



EN 12102-1				
	Low temperature	Medium temperature		
Sound power level indoor	29 dB(A)	29 dB(A)		
Sound power level outdoor	56 dB(A)	56 dB(A)		

EN 14825			
	Low temperature	Medium temperature	
$\eta_{s}$	176 %	134 %	
Prated	5.00 kW	5.00 kW	
SCOP	4.48	3.43	
Tbiv	-10 °C	-7 °C	
TOL	-10 °C	-10 °C	
Pdh Tj = -7°C	4.40 kW	4.50 kW	
COP Tj = -7°C	3.18	2.15	
Cdh Tj = -7 °C	0.990	0.990	
Pdh Tj = +2°C	2.70 kW	2.70 kW	
COP Tj = +2°C	4.44	3.39	
Cdh Tj = +2 °C	0.990	0.990	
Pdh Tj = +7°C	1.75 kW	1.74 kW	
COP Tj = +7°C	5.37	4.44	
Cdh Tj = +7 °C	0.970	0.970	

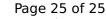
EHPA Secretariat | Rue dArlon 63-67 | Phone: +32 2 400 10 17 | Email: secretariat@heatpumpkeymark.com | www.heatpumpkeymark.com





Pdh Tj = 12°C	2.70 kW	2.10 kW
COP Tj = 12°C	8.78	7.29
Cdh Tj = +12 °C	0.960	0.960
Pdh Tj = Tbiv	5.00 kW	4.50 kW
COP Tj = Tbiv	3.00	2.15
Pdh Tj = TOL or Pdh Tj = Tdesignh if TOL < Tdesignh	5.00 kW	4.30 kW
COP Tj = TOL or COP Tj = Tdesignh if TOL < Tdesignh	3.00	1.83
Cdh Tj = TOL or Pdh Tj = Tdesignh if TOL < Tdesignh	0.990	0.990
WTOL	60 °C	60 °C
Poff	15 W	15 W
РТО	15 W	15 W
PSB	15 W	15 W
PCK	0 W	0 W
Supplementary Heater: Type of energy input	Electricity	Electricity
Supplementary Heater: PSUP	0.00 kW	0.70 kW
Annual energy consumption Qhe	2305 kWh	3009 kWh

Domestic Hot Water (DHW)





EN 16147		
Declared load profile	М	
Efficiency ηDHW	127 %	
СОР	2.98	
Heating up time	1:39 h:min	
Standby power input	20.9 W	
Reference hot water temperature	53.8 °C	
Mixed water at 40°C	260 I	